## Pivots IVE

Finish

US3

US4

US10

US10B

US15

BLK

625

626

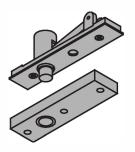
643e/716

SP28

SP10

SP313

SP4



Тор

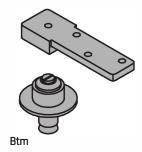


Table D		
Clearance Depth of Mortise		
3/16" (5mm)	1-3/16" (30mm)	
3/8" (10mm)	1" (25mm)	
1/2" (13mm)	7/8" (22mm)	
5/8" (16mm)	3/4" (19mm)	
3/4" (19mm)	5/8" (16mm)	

## 7253 Center hung pivot, 300lb with bottom base mount

- Maximum door load 300 pounds
- Recommended for use with 1-3/4" minimum door thickness
- Not recommended for doors larger than 4'0" X 8'0"
- Easy installation, tilt on bearing and bearing pin •
- Adjustable floor to door clearance 3/16" to 3/4", consult product support if greater than 3/4"
- Vertical adjustment range 3/16", with positive locking
- Non-handed
- 7253 Set (7253 Top and 7253 Btm)

Meets ANSI/BHMA A156.4 C07032

UL Listed, 20 minute fire doors

7253 Top (7253-7255-7255J-7256 Top), header mount

edge of door, 1-5/8" (41mm) minimum recommended.

Description

Bright brass

Satin brass

Satin bronze

Oil rubbed bronze

Satin nickel

Matte black

Bright chrome

Satin chrome

Aged bronze

Aluminum painted

Bronze painted

Dark bronze painted

Brass painted

7253 Btm (7253 Btm), base plate mount

Radius Stop (A) to clear heel of door edge.

## Certifications

Dimensions

7253 Finishes BHMA

605

606

610

613 619

622

625

626

689

691

695

706

Material substrate

Substrate

Brass

Pivot distance (B) 1-3/4" (44mm) minimum from jamb to centerline of pivot pin. Radius heel

Clearance from bottom edge of door to floor mounting surface is adjustable from 3/16" (5mm) to 3/4" (19mm) by varying the depth of the mortise (C) in the bottom of the door,

refer to Chart D. Consult product support when clearance is over 3/4" (19mm).

- Made from cast brass

Pulls & plates 

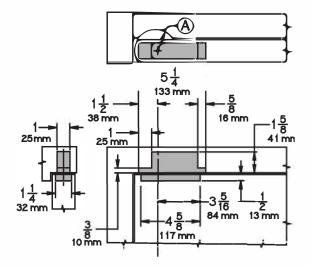
A67 Hinges & pivots

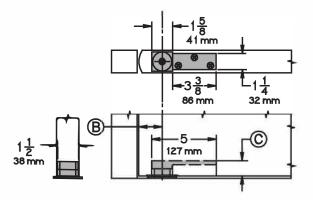
Stops m

Exterior hardware

 S
 20
 bol
 s

For other colors, consult factory.





G

## Ives Architectural hardware products